KICHLER.





We Love the Modern Farmhouse Look

With so many styles to choose from, Kichler makes it easy to bring the popular modern farmhouse trend to your home. Weathered wood tones, wrought iron hardware and organic shapes come together to create contemporary pieces with a cozy feel.

Go to **Kichler.com/farmhouse** for ideas on how to combine these lighting essentials with other farmhouse-inspired décor, and you'll create a room that's not only laid-back and livable, but also fresh and inviting.





...

TABLE OF CONTENTS

BY COLLECTION NAME

CONTENT OVERVIEW

- s718 Modern Farmhouse Trends
- s720 Indoor Collections
- s734 Ceiling Fans
- s738 Legend
- s739 Index & Abbreviations

COLLECTIONS BY FAMILY NAME

Colerne [™]	s734
Jenson	s731
Marquee	s724-s727
Montauk	s728-s730
Peyton	s720-s723
Telan	s732-s733

CONNECT WITH US



Like us: facebook.com/Kichler.Lighting Follow us: twitter.com/KichlerLight Watch us: youtube.com/KichlerLighting Join us: houzz.com/pro/KichlerLighting/Kichler Find us: pinterest.com/KichlerStyle Follow us: instagram.com/KichlerLighting

To find an Authorized Dealer, visit Kichler.com.





Colerne[™] LED 52" Brushed Nickel finish with Weathered White Walnut blades Page s734



Jenson High Gloss White with Weathered Zinc Accents Page s731



Marquee Whitewashed Faux Wood with Weathered Zinc Accents Page s726-s727




Peyton Whitewashed Faux Wood with Polished and Satin Nickel Page s722-s723



Montauk Light Blue Steel Page s730

Telan Whitewashed Faux Wood with Polished Nickel Page s732-s733





The farmhouse trend isn't one-size-fits-all.

Personalize the look to match your style with these variations:

Classic Modern

Start with bright white walls. Then bring in contrasting tiles and dark stained woods, black frames or brass accents. (See our Jenson, Peyton & Telan families.)

French

Think of a French café and let the look guide the details. Pastels, white enamels, scroll work and tin accessories. (See our Montauk family.)

Urban

Less is more. Use neutral colors simple textures and minimal accessories. (*See our Marquee family.*)

Bring a cozy feel to your space.

Warm, weathered and inviting, today's modern farmhouse look is far from the past, yet fully inspired by it. Whether you want an entire home filled with a farmhouse feel, or just a touch of the look, consider these key elements when designing your space.

EXPOSED BEAMS

Add this barn inspired element to a room, over a fireplace or surrounding a doorway.

RUSTIC WOOD

Incorporate reclaimed or vintage-looking wood in furniture, cabinetry, accent items or floors.

NEUTRAL WALLS Choose crisp white or soft creams as a clean backdrop.



AGED OR VINTAGE-INSPIRED PIECES

Worn and weathered pieces are key elements.

PROMINENT METALS

Wrought iron, industrial gears and grommets, wire, mesh or mixed metals serve as a focal point.

BEHIND THE DESIGN

- CROBRER -

Shaker style cabinetry, stainless appliances, wood flooring and white backsplashes lead as some of the most requested components in today's kitchen remodels. These selections fit perfectly into the Modern Farmhouse trend.


Based on results from the 2018 US Houzz Kitchen Trends Study

Montauk Pendants 44306LBL, Downlights 43870WHLED30, Tape Light 6T1100S30WH toekick and open shelving with Channels 1TEK1STRC8SIL and 1TEK1STRC2SIL | Page s730

TH

1000

TINT



Peyton

The popular industrial-inspired cage look gets a refreshing update with the Peyton collection. Squared edges and lines, in a blend of whitewashed wood tones as well as polished and satin nickel metals, create a style that's soft and modern.



Peyton

Finish: Whitewashed Faux Wood with Polished and Satin Nickel Accents



44290 WWW Chandelier NOT TO SCALE

.....





B 44291 WWW Pendant



c 44293 WWW Flush Mount



D 44292 WWW Wall Sconce

Peyton

.....

	ITEM #	FINISH	LIGHT SOURCE	DIMENSIONS	OVRLL. H		CHAIN/ STEM	EXT.	HCWO	NOTES
Α	44290	WWW	(5) 60W (C)	26W x 17.75H	56	61	36			Additional chain 4901SN. Additional stem 4935 SN.
В	44291	WWW	(1) 100W (M)	12W x 10.25H	48	73	36			Additional chain 2996 SN. Additional stem 2999 SN. Slope mounting hardware included.
С	44293	WWW	(3) 60W (C) 🗸	16.25W x 6.5H						
D	44292	WWW	(2) 60W (C)	8.25W x 12.75H				5.25	6.5	O

Measurements shown in inches. U.S. & Canada Patent Pending.



Marquee

Who says rustic can't be refined? Marquee brings a contemporary spin to a farmhouse staple, mixing clean, simple lines with a smooth wood-tone finish. Clear globes add a polished finishing touch to the look.



Marquee

Finish: Whitewashed Faux Wood and Weathered Zinc Accents Glass: Clear

Α

44295 WWW Chandelier NOT TO SCALE





Measurements shown in inches. U.S. & Canada Patent Pending.

	ITEM #	FINISH	SOURCE	DIMENSIONS	H	WIRE	STEM	EXT.	HCWO	NOTES
Α	44295	WWW	(6) 60W (C)	37W x 30H	68	72	36			Additional chain 4901 WZC. Additional stem 4935 WZC. Slope ceiling kit included.
В	44296	WWW	(6) 75W (M)	17.75W x 8H x 42L	46	67	36			Additional chain 2996 WZC. Additional stem 2999 WZC. Slope ceiling kit included.
С	44297	WWW	(2) 60W (C)	7W x 22H x 11.5L	61	71	36			Additional chain 2996 WZC. Additional stem 2999 WZC. Slope ceiling kit included.
D	44298	WWW	(1) 75W (M)	8W x 19.25H				9.5	9.25	• May be installed with glass up or down. Mounts vertical or horizontal.
Е	44299	WWW	(1) 75W (M)	11W x 12.25H						



Montauk

Vintage milk cans in a creamy blue-white hue provide the inspiration for the Montauk collection's simple style. Hang as a statement piece over a table or use several for added farmhouse flair: the distinctive cool blue works beautifully with subdued decorating color palettes.





Finish: Light Blue Steel with White Enameled Interior and Brushed Nickel Chain





B 44306 LBL Mini Pendant

Montauk

	ITEM #	FINISH	LIGHT SOURCE	DIMENSIONS	OVRL H	L.	EXTRA WIRE		
Α	44307	LBL	(3) 60W (M)	12W x 17H	91		28	72	Additional chain 4921 NI. Cluster can be removed and fixture used as 1-light.
В	44306	LBL	(1) 75W (M)	8.5W x 12H	86		34	72	Additional chain 4921 NI.
-									Measurements shown in inches U.S. & Canada Patent Pending

.....

Measurements shown in inches. U.S. & Canada Patent Pending.

Jenson

Finish: High Gloss White with Weathered Zinc Accents



44303 WZC Pendant

Α



B 44302 WZC Pendant



Jenson

	ITEM #	FINISH	LIGHT SOURCE	DIMENSIONS	OVRLL. H	EXTRA WIRE	CHAIN/ STEM	NOTES
Α	44303	WZC	(3) 75W (M)	19W x 14.75H	53	66	36	Additional chain 2996 WZC. Additional stem 2999 WZC. Cluster can be removed and fixture used as 1-light.
В	44302	WZC	(1) 75W (M)	14W x 11.75H	50	68	36	Additional chain 2996 WZC. Additional stem 2999 WZC.
								Measurements shown in inches. U.S. & Canada Patent Pending.
		• • • • • • • • • • •					• • • • • • • • •	•••••••••••••••••••••••••••••••••••••••

Kichler.com s731



Telan

Finish: Whitewashed Faux Wood with Polished Nickel Glass: Clear Simplicity reigns with the Telan collection. A basic geometric shape gives each fixture its clean foundation, while the white-washed wood tone frame creates a weathered farmhouse feel. The effect is one that's reminiscent of the past, yet looks at home amongst modern décor.




Telan

	ITEM #	FINISH	LIGHT SOURCE	DIMENSIONS	OVRLL. H	STEM TILT	EXTRA WIRE	CHAIN/ STEM	EXT.	нсwо	NOTES
Α	44285	WWW	(8) 60W (C)	13.75W x 23H x 36L	61		76	36			Additional chain 4935 PN. Additional stem 2996 PN. Slope ceiling kit included
В	44284	WWW	(6) 60W (C)	29.25W x 22.25H	60		87	36			Additional stem 4935 PN.
С	44286	WWW	(3) 60W (C)	14.75W x 20H	58	90°	57	36			Additional stem 2999 PN.
D	44287	WWW	(1) 60W (C)	7.75W x 20H					4.75	4.75	O

.....

 $Measurements \ shown \ in \ inches. \ U.S. \ \& \ Canada \ Patent \ Pending.$



.....

Visit Kichler.com for more details.









DESIGN DETAILS

One element sure to add farmhouse appeal to any room is shiplap. Used as an accent, or on full or half walls, natural or painted, shiplap can unify a large space or add just the right amount of detail to a fireplace.

Kichler.com

Marquee Wall Sconces 44298WWW, Colerne Ceiling Fan 300052NI, Downlights 43870WHLED30, Tape Light 6T1100S30WH | Pages s727, s734

s737

LEGEND/SYMBOL GUIDE

- (C) = Candelabra base lamp (E-12).
- (C/K) = Candelabra base lamp (E-12) or Krypton candelabra base lamp.
- (K) = Krypton candelabra base lamp.
- (M) = Medium base lamp (E-26).
- (MNCN) = Mini-can base halogen lamp
- = Fixture requires supply wire rated for at least 75° C.
- Fixture requires supply wire rated for at least 90° C.
- When electrical connection is made inside the fixture, supply wire must be rated at least 75° C.
 When electrical connection is made in an outlet box, supply wire must be rated at least 60° C.
- Installation Instructions: Fixture must be supported independently of the outlet box unless the outlet box is UL Listed for the weight to be supported. Consult a qualified electrician/installer. Required installation parts included.
- Ext. Extension = Fluorescent Fluor. = н = Height Height from Center of Wall Opening HCWO = Incand. = Incandescent L = Length Ovrll. H = **Overall Height** w/ = Width Extra wire beyond chain and/or Extra Wire stems

Diameter

_

D

- Chain/ = Length of chain or stem Wire supplied with fixture
- 2016 Title 24, Part 6 is a document that contains the California Building Energy Efficiency Standards for Residential and Nonresidential Buildings as regulated by the California Energy Commission. Products marked with this logo and labeled as JA8-2016 or JA8-2016-E have been found to meet the requirements stated in 2016 Title 24, Part 6. For more information, visit www.energy.ca.gov/title24.
- All chain drop products equipped with at least 72" of chain unless otherwise noted.
 - All products featured in the outdoor section are certified and listed to UL/CSA/ETL standards for wet location except where noted.
 - Many long-life tungsten halogen capsule lamps are now available as alternates to conventional incandescent light bulbs. The halogen capsule lamps may be used to replace any lamp of a higher wattage, but not to exceed the existing specified maximum wattage, i.e., 72W may replace a 75W.
- On some products, in order to accommodate higher-than-normal ceiling height, extra lead wire is supplied and specified. With additional sections of chain or stems (not included), this allows an added measure of design flexibility.

WET

* =

Energy Star

§305 et. seq.

Kichler[®] products are not produced

Indian tribe or Indian arts and crafts

organization as defined by 25 U.S.C.

or associated with any Native

American Indians, nor are they a

Native American product or the

product of a particular Indian,

- Finishes for fixtures installed outdoors are subject to change due to prolonged exposure to sunlight, airborne pollutants, and other forms of weathering.
- To serve you better, Kichler reserves the right to make improvements to the products in this catalog. Therefore, some products may change during the life of the catalog and the product information contained in this catalog may also have changed.

wattage lamps to suit your lighting needs. Some recommended lamps are not available in the maximum allowable wattage.

Wattages stated are the maximum

· Bulbs not included unless otherwise noted.

recommended; however, you may use lower

- All electrical products are rated as 120-volt, AC unless otherwise noted.
- All electrical products are certified and listed to UL/CSA/ETL Standards for use in U.S.A. and Canada except where noted.
- Consumer Notice

Federal Legislation to phase out 100 watt Incandescent Bulbs started January 2012

The federal government enacted the Energy Independence and Security Act of 2007 in December 2007, requiring all general-purpose light bulbs that produce 310-2600 lumens of light be 30% more energy efficient (similar to current halogen lamps) than current incandescent bulbs by 2014. The efficiency standards started with 100 watt bulbs in January 2012 and will end with 40 watt bulbs in January 2014.

Light bulbs outside of this range are exempt from the restrictions (historically, less than 40 watts or more than 150 watts). Also exempt are several classes of specialty lights, including appliance lamps, rough service bulbs, 3-way, colored lamps and plant lights.

By 2020, a second tier of restrictions will become effective; which requires all general-purpose bulbs to produce at least 45 lumens per watt (similar to current CFLs). Exempt from the Act are reflector flood, 3-way, candelabra, colored and other specialty bulbs.

Many governments worldwide have passed measures to prohibit the sale of incandescent light bulbs for general lighting. The aim is to encourage use of more energy-efficient lighting alternatives, such as compact fluorescent lamps (CFLs) and LED lamps.

References: www.energy.senate.gov

We go to great lengths to assure the metal and glass finishes shown in the catalog match the actual products, but printing variations and variations in chemical finishes and the nature of hand-applied finishing will cause some differences between the printed images and actual product, and from one product to another.

We use only non-ferrous materials on the exterior parts of our outdoor lantern products, and use the best available weather-resistant finishes. However, due to some extreme environmental conditions such as acid rain, salt air and ultraviolet exposure, we cannot guarantee our exterior finishes, with the exception of our LifeBrite[®] lanterns.

Due to environmental conditions such as soil acidity, concrete alkalinity and other corrosive soil and air conditions, we cannot guarantee our direct burial posts.

INDEX

44284 WWW	s733
44285 WWW	s732
44286 WWW	s733
44287 WWW	s733
44290 WWW	s722
44291 WWW	s723
44292 WWW	s723
44293 WWW	s723
44295 WWW	s726
44296 WWW	s727
44297 WWW	s727
44298 WWW	s727
44299 WWW	s727
44302 WZC	s731
44303 WZC	s731
44306 LBL	s730
44307 LBL	s730
300052 DBK	s734
300052 NI	s734

ABBREVIATION KEY



Ite us: facebook.com/Kichler.Lighting
Follow us: twitter.com/KichlerLighting
Yatch us: youtube.com/KichlerLighting
Yatch us: youtube.com/KichlerLighting/Kichler
Join us: houzz.com/pro/KichlerLighting/Kichler
Find us: pinterest.com/KichlerStyle
Follow us: instagram.com/KichlerLighting
To find an Authorized Dealer, visit Kichler.com
KichlER
T711 E. Pleasant Valley Rd.
PO Box 318010
Cleveland, Ohio 44131-8010

CONNECT WITH US



Our Vision

At Kichler, everything we do, every single day, is with the intention of creating and delivering products that allow people to see what matters most to them. We will do that by relentlessly pursuing quality, ensuring continued innovation, always going one step further in our commitment to exceptional customer service and education, as well as creating on-trend designs that are both stylish and "life-stylish," promising to deliver project success for you.

Get inspired at Kichler.com/farmhouse

Featured on Front Cover: Marquee Chandelier 44296WWW, Marquee Wall Sconce 44298WWW, Colerne Ceiling Fan 300052NI | Pages s727, s734

Catalog No. K1018 | Printed in U.S.A., BR18013-30M | For more information call: 866-558-5706 © 2018 Kichler Lighting LLC. All Rights Reserved. The majority of newer Kichler fixtures are U.S. and Canadian Patent Pending.